# JAMIE BECKWITH®

### ANNE BRADSTREET

### IF WE HAD NO WINTER, THE SPRING WOULD NOT BE SO PLEASANT; IF WE DID NOT SOMETIMES TASTE OF ADVERSITY, PROSPERITY WOULD NOT BE SO WELCOME.







Throughout history, wood flooring and wood surfacing have been found in the most humble to the most opulent spaces. From the wide, rough-hewn planks used in farm houses, to the intricate parquet patterned floors gracing palaces and castles, wood has been prized for its beauty and warmth. Designers often specify wood for their projects because it brings a natural element to interior spaces, and because of its durability, availability and ease of installation and maintenance. However, their creativity have been limited by the traditionally linear strips or planks, most commonly available in the market place.

Jamie Beckwith created a new line of products that challenges the way you think about wood. In her interior design practice, Jamie was challenged to create truly custom solutions for high-profile clients who seek unique objects, uncommon finishes and exquisite materials. Travel, fashion and art have all played a role in the design of her innovative products. The *Jamie Beckwith Collection*<sup>®</sup> is comprised of four product lines that all draw on the beauty of wood, and the warmth and texture that can only be found in nature.

The *Enigma*<sup>®</sup> and *Mosaic*<sup>®</sup> lines have forever changed the limitations of traditional wood plank flooring and wood surfacing and created endless possibilities to infuse your space with creativity.

The *Enigma* line has 12 patterns, ranging from a classic tile shape to the fabulously ornamental. It is offered in several different wood species, and a number of finish options, so you can design a truly custom installation. While *Mosaic*, is a more traditional block pattern, that showcases the beauty of the grain pattern and is extremely durable. It is offered in a solid and split patterned block, and comes unfinished.

The *Projection*<sup>®</sup> line was designed and engineered for vertical and ceiling applications and is also offered as a solid or split pattern block. The Rustic and Linear line consists of 3 I/2" blocks that come in six thicknesses, to create a stunning interplay of texture, pattern, light and shadow. The varying thicknesses of the blocks can be arranged in an endless combination of patterns, limited only by your imagination. Wedge is a IO degree angle block with a physical and emotional weight that gives a sexy and dangerous feeling when installed in commercial or residential environments.

*Etched®* is an innovative offering of prestige wood surfacing treatments for vertical applications. This engineered hard wood tile series combines organic wood surfaces animated by graphic etched designs. Each *Etched* tile is cut, sanded, stained and hand finished with a beautiful no VOC hard oil wax.

We invite you to unleash your imagination and discover the endless possibilities with the *Jamie Beckwith Collection*<sup>®</sup>.

#### TABLE OF CONTENTS

# ENIGMA

Grover	p.6
Lotus	p.8
Jigsaw	þ.10
Sextant	þ.14
Jacks	<i>p.</i> 16
Dice	þ.18
Crescent	þ.22
Wave	þ.24
Pisces	p.26
Kaleidoscope	þ.30
Hive	
Stretcher	<i>p.34</i>

### MOSAIC

Southern Maple	p.40
Northern Maple	p.40
Red Oak	p.40
Ash	p.40
Walnut	p.40



Rustic	p.46
Linear	p.48
Wedge	p.50



Shooter	p.56
Coat of Arms	þ.58
Stitch	p.60
Fret	p.64
Chevron	p.66
Chat	p.68



# ENGMA

Rethink wood surfaces. In the past, there have been relatively few choices for wood surfacing, compared to the limitless options you have in tile. Now imagine Enigma® wood tiles, in an array of patterns, colors and species. The possibilities are endless!

The Enigma line was created to offer truly unique and custom wood surfacing designs to the trade. Consider some of these options—use one of the 12 patterns as a wall-to-wall flooring installation, mix colors and patterns on a wall surface, or create an inset rug pattern in a traditional plank floor.

Finally, floors and walls become a design element, instead of an afterthought.



grover







sextant



p.6

*p.*18

p.8



crescent .....





*bisces* 

p.26



þ.30

þ.32

stretcher .....

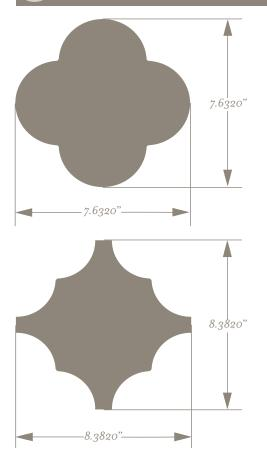
p.34



hive

þ.14

### grover



Sir John Melton wrote: "If a man walking in the fields find any fourleaved grass, he shall in a small while after find some good thing." This is indeed true for *Grover<sup>TM</sup>* a pattern filled with good luck clovers. Inspired by Moorish patterns and designs, *Grover<sup>TM</sup>* works with many different interiors.





#### 2. AVAILABLE STAINS

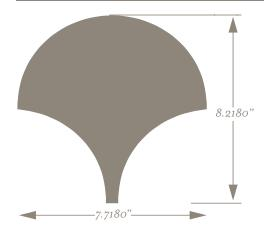


### 3. AVAILABLE FINISH: HARD OIL WAX


FIELD SIZES: All Enigma tiles are 5/8" thick. Tile: P1) 7.6320" x 7.6320"; P2) 8.3820" x 8.3820". LEAD TIME: Approximately 6-8 weeks. Call for lead times based on order details. USAGE/INSTALLATION: Floor, wall or ceiling application. Glue-down installation.



## lotus



In nature, aquatic plants ebb and flow with their environment. Lotus  $T^{M}$  creates undulating patterns that seems to move in harmony with its surroundings. The curvaceous shape is reminiscent of the Lotus flower that floats on the surface of still water in exotic locales.



### AVAILABLE SPECIES



Quarter Sawn White Oak

Plain White Oak

Walnut

### AVAILABLE STAINS









Black Onyx


Pickled Pearl

### 3. AVAILABLE FINISH: HARD OIL WAX

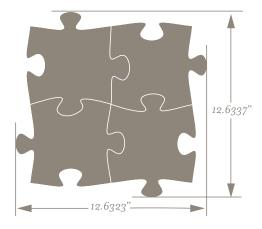
FIELD SIZES: All Enigma tiles are 5/8" thick. Tile: 7.7180" x 8.2180".

LEAD TIME: Approximately 6-8 weeks. Call for lead times based on order details.

USAGE/INSTALLATION: Floor, wall or ceiling application. Glue-down installation.







This familiar pattern brings back images of rainy days spent putting together a jigsaw puzzle. When all the complex interrelating pieces fit together, it reveals a beautiful picture. The *Jigsaw*<sup>™</sup> pattern does just that for your floors and walls.



#### AVAILABLE SPECIES





### AVAILABLE STAINS



### 3. AVAILABLE FINISH: HARD OIL WAX

FIELD SIZES: All Enigma tiles are 5/8" thick. Repeat: 12.6323" x 12.6337". LEAD TIME: Approximately 6-8 weeks. Call for lead times based on order details.

USAGE/INSTALLATION: Floor, wall or ceiling application. Glue-down installation.

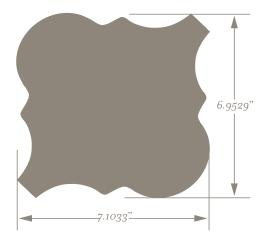


### How beautiful the leaves grow old. How full of light and color

ARE THEIR LAST DAYS.



## sextant



The Sextant<sup>™</sup> pattern, with its exotic shape, recalls the centuries-old Moorish tiles of Spain, or perhaps Morocco. So simple, yet sophisticated, these sinuous curves move effortlessly across the floor, providing a dramatic foundation for any room.



#### 1. AVAILABLE SPECIES



Quarter Sawn White Oak

Plain White Oak

Walnut

### 2. AVAILABLE STAINS





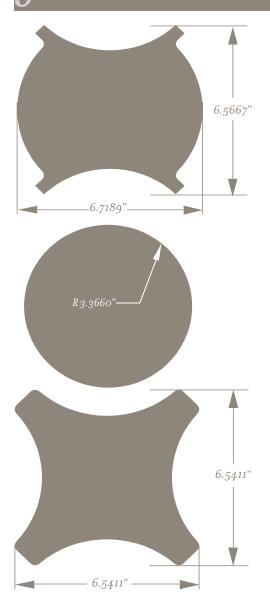


### 3. AVAILABLE FINISH: HARD OIL WAX


FIELD SIZES: All Enigma tiles are 5/8" thick. Tile:7.1033" x 6.9529". LEAD TIME: Approximately 6-8 weeks. Call for lead times based on order details. USAGE/INSTALLATION: Floor, wall or ceiling application. Glue-down installation.



# jacks



The Jacks<sup>™</sup> pattern, with its simple forms, is a sophisticated interpretation of the familiar children's game. The pattern, with both round and cross shaped pieces, is playful and engaging, but definitely all grown up.



### 1. AVAILABLE SPECIES



Quarter Sawn White Oak

Plain White Oak


Walnut

### 2. AVAILABLE STAINS

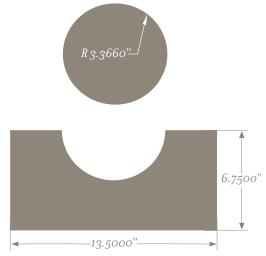


### 3. AVAILABLE FINISH: HARD OIL WAX


FIELD SIZES: All Enigma tiles are 5/8" thick. Tile: P1) 6.7189" x 6.5667"; P2) R-3.3660"; P3) 6.5411" x 6.5411". LEAD TIME: Approximately 6-8 weeks. Call for lead times based on order details. USAGE/INSTALLATION: Floor, wall or ceiling application. Glue-down installation.  $\begin{array}{l} \label{eq:additional} \textbf{ADDITIONAL INFO:}\\ \textit{Nine-ply Baltic Birch substrate. Wear layer is $5_{16}". \\ \textit{Finished in Rubio Monocoat's no VOC hard oil based stain.}\\ \textit{Available unfinished.}\\ \textit{Custom patterns and stains available upon request.} \end{array}$ 



# dice



More Monte Carlo than Vegas, classic and refined, definitely well-traveled. When used in the traditional way, with a dark circle on a light field, the  $Dice^{TM}$ pattern gives a familiar object a fresh and modern twist. With this iconic pattern, the house always wins.





Walnut

### AVAILABLE STAINS



### 3. AVAILABLE FINISH: HARD OIL WAX

FIELD SIZES: All Enigma tiles are 5/8" thick. Tile: P1) R-3.3660"; P2) 13.5000" x 6.7500".

LEAD TIME: Approximately 6-8 weeks. Call for lead times based on order details.

USAGE/INSTALLATION: Floor, wall or ceiling application. Glue-down installation.

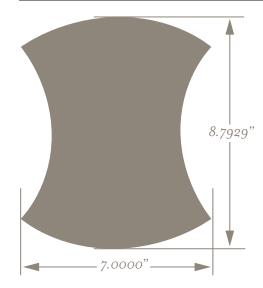


### Never lose an opportunity of seeing anything beautiful, for beauty is God's handwriting.

RALPH WALDO EMERSON



### crescent



Sometimes what is not revealed, is more interesting than seeing an object fully. Your eye and your mind complete the picture, with unexpected results. Like a crescent moon hints at what is past or yet to come, the  $Crescent^{TM}$ pattern, reveals its intent without completing the picture.



### AVAILABLE SPECIES



Quarter Sawn White Oak

Plain White Oak

Walnut

### 2. AVAILABLE STAINS







### 3. AVAILABLE FINISH: HARD OIL WAX

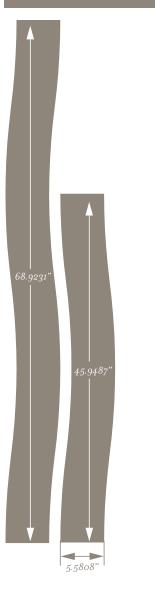
FIELD SIZES: All Enigma tiles are 5/8" thick. Tile: 7.0000" x 8.7929".

LEAD TIME: Approximately 6-8 weeks. Call for lead times based on order details.


USAGE/INSTALLATION: Floor, wall or ceiling application. Glue-down installation.



### wave



Rising and falling, rippling across the surface, drawing your eyes across a limitless plane.  $Wave^{TM}$  has a fluidity, as it changes direction, that creates motion and emotion. Imagine the artful effect as it moves across the floor.





2. AVAILABLE STAINS

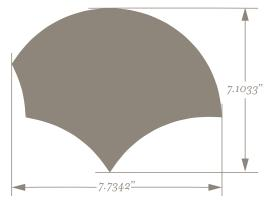


### 3. AVAILABLE FINISH: HARD OIL WAX


FIELD SIZES: All Enigma tiles are 5/8" thick. Tile: 5.5808" wide; P1) 45.9487"; P2) 68.9231" LEAD TIME: Approximately 6-8 weeks. Call for lead times based on order details. USAGE/INSTALLATION: Floor, wall or ceiling application. Glue-down installation.



# pisces



Like time and tides,  $Pisces^{TM}$ moves elegantly in union with its environment. It navigates effortlessly through unfamiliar spaces, almost instinctually. Its pattern so sublime, its movement is languid and deliberate.



### AVAILABLE SPECIES



Quarter Sawn White Oak

Plain White Oak

Walnut

### 2. AVAILABLE STAINS











Pickled Pearl

### 3. AVAILABLE FINISH: HARD OIL WAX

FIELD SIZES: All Enigma tiles are 5/8" thick. Tile: 7.7342" x 6.2530".

LEAD TIME: Approximately 6-8 weeks. Call for lead times based on order details.

USAGE/INSTALLATION: Floor, wall or ceiling application. Glue-down installation.

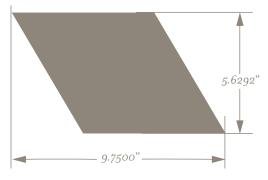


### Joy in looking and comprehending is nature's most beautiful gift.


### ALBERT EINSTEIN



# kaleidoscope



Angular pieces shift within Kaleidoscope<sup>TM</sup>, creating an intriguing geometry. As you move about the room, the seemingly arbitrary placement of objects rearrange to form a beautiful symmetrical pattern. As ever changing and interesting as refracted light from a crystal.



### AVAILABLE SPECIES



Quarter Sawn White Oak

Plain White Oak

Walnut

### AVAILABLE STAINS





### Pickled Pearl

### 3. AVAILABLE FINISH: HARD OIL WAX

FIELD SIZES: All Enigma tiles are 5/8" thick. Tile: 9.7500" x 5.6292".

LEAD TIME: Approximately 6-8 weeks. Call for lead times based on order details.

USAGE/INSTALLATION: Floor, wall or ceiling application. Glue-down installation.

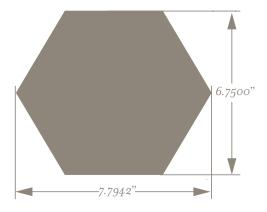


FINISH: Polished Amber

2.04

100

## hive



Hexagonal shaped tiles, individually simple, but when fit together form a complex honeycomb.  $Hive^{TM}$  creates an elemental effect, an efficiency and perfection found only in nature. The pattern seems to radiate from each individual piece, in an organic fashion.



### 1. AVAILABLE SPECIES



Quarter Sawn White Oak

Plain White Oak

Walnut

### AVAILABLE STAINS







### 3. AVAILABLE FINISH: HARD OIL WAX

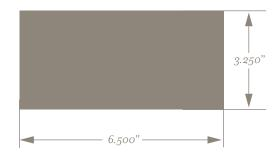
FIELD SIZES: All Enigma tiles are 5/8" thick. Tile: 7.7942" x 6.7500".

LEAD TIME: Approximately 6-8 weeks. Call for lead times based on order details.

USAGE/INSTALLATION: Floor, wall or ceiling application. Glue-down installation.



# stretcher



A classic subway tile shape with endless possibilities. Stretcher<sup>TM</sup> can be organized in simple masonry patterns, elegant herringbones and combined with other shapes for more intricate designs. However used, it provides an underlying structure that bonds all the elements of a room together.



#### AVAILABLE SPECIES



Quarter Sawn White Oak

Plain White Oak

Walnut

### AVAILABLE STAINS










### 3. AVAILABLE FINISH: HARD OIL WAX

FIELD SIZES: All Enigma tiles are 5/8" thick. Tile: 6.5000" x 3.2500".

LEAD TIME: Approximately 6-8 weeks. Call for lead times based on order details.

USAGE/INSTALLATION: Floor, wall or ceiling application. Glue-down installation.



#### ANDREW WYETH

#### THE WHOLE STORY DOESN'T SHOW.

Something waits beneath it,

THE DEAD FEELING OF WINTER.

THE LONELINESS OF IT,

#### OF THE LANDSCAPE —

WHEN YOU FEEL THE BONE STRUCTURE

I PREFER WINTER AND FALL,

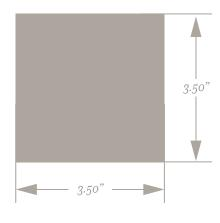




## MOSA|C

*Mosaic*<sup>®</sup> is the art of creating images through an assemblage of small pieces. In this case, the pieces are beautifully patterned wood blocks. The resulting image is varied and ever changing, as the grain patterns swirl and merge across the floor. *Mosaic* is finished to your specifications, to create the image you desire for your home.

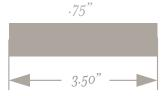
### mosaic



The Mosaic® pattern features five species of end-grain square tiles in either split or solid block. The blocks are delivered and installed unfinished. They can then be finished in any number of ways, from sanded, stained, and urethane to waxed, oiled or limed.



#### PROFILE VIEW (1 DEPTH)







Southern Maple Split Block



Red Oak Split Block



Split Block




Walnut Split Block

FIELD SIZES: All Mosaic tiles are 3/4" thick. Tile: 3.50" x 3.50".

LEAD TIME: Approximately 4-6 weeks. USAGE/INSTALLATION: Floor, wall or ceiling application. Glue-down installation.

ADDITIONAL INFO: Delivered unfinished, in solid or split block, depending on species.



### IF THE PATH BE BEAUTIFUL, LET US NOT ASK WHERE IT LEADS.







# $\overline{\mathsf{PROJ}}\overline{\mathsf{ECTION}}$

Rustic and Linear Projection<sup>®</sup> adds depth and dimension to your walls, with a series of blocks, in six thicknesses, that can be combined at random or in calculated patterns. Projection<sup>®</sup> Wedge inspired by Brutalist design are 10 degree angled blocks characterized by strong, organic biomorphic shapes. Imagine the play of light and shadow, the tactile quality, the warmth of wood, with Projection<sup>®</sup> gracing your walls. No longer a simple backdrop for art, your walls become the feature in your space.







Rustic

Linear ..... p.54

Wedge

SPECIES: Asi

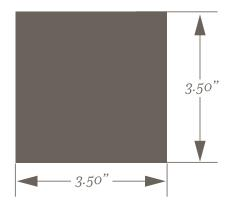
FINISH: Custom

YPE: Rusti

WWW.JAMIEBECKWITHCOLLECTION.COM



### rustic

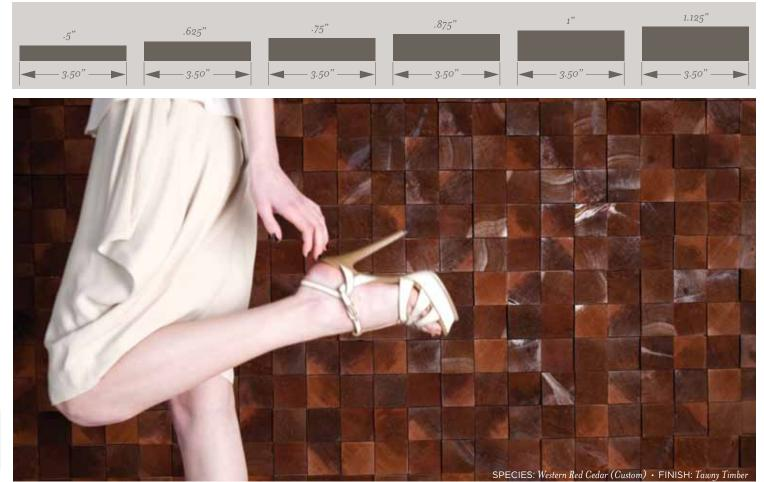


Rustic Projection<sup>®</sup> with a matte finish, showcases the simple beauty of the wood. More natural, more textural, it has a quiet sophistication with it's part lodge and part lounge.




#### 3. AVAILABLE I INISH. HAND OF


#### PROFILE VIEW (6 DEPTHS)



FIELD SIZES: All Rustic is 3.50" x 3.50" in six depths. LEAD TIME: Approximately 4–8 weeks. Call for lead times based on order details. USAGE/INSTALLATION: Wall or ceiling application. Glue-down installation. ADDITIONAL INFO: Finished in Rubio Monocoat's no VOC hard oil based stain. Available unfinished. Custom finishes available upon request.



### linear



#### 1. AVAILABLE SPECIES



Linear Projection<sup>™</sup> adds dimension and depth to your walls, with a series of linear subway tiles that can be combined at random or in calculated patterns. Linear Projection<sup>™</sup> enhances the natural beauty of the wood as it moves across your surface following a linear path.

# 2. AVAILABLE STAINS


#### 3. AVAILABLE FINISH: HARD OIL WAX

#### PROFILE VIEW (6 DEPTHS)

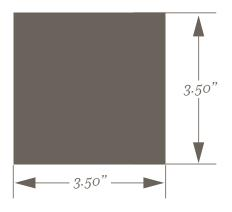


LEAD TIME: Approximately 4-8 weeks. Call for lead times based on order details. USAGE/INSTALLATION: Wall or ceiling application. Glue-down installation.

ADDITIONAL INFO: Finished in Rubio Monocoat's no VOC hard oil based stain. Available unfinished. Custom finishes available upon request.



### wedge



Wedge Projection<sup>®</sup> is inspired by Brutalist design as the IO degree angled blocks form a strong, organic biomorphic shape. The IO degree angled blocks have a physical and emotional weight that give a sexy and dangerous feeling.



#### PROFILE VIEW



FIELD SIZES: All Wedge is 3.50" x 3.50" x .50"-1.125"H. Tiles are cut on a 10 degree angle. LEAD TIME: Approximately 4–8 weeks. Call for lead times based on order details. USAGE/INSTALLATION: Wall or ceiling application. Glue-down installation. ADDITIONAL INFO: Finished in Rubio Monocoat's no VOC hard oil based stain. Available unfinished. Custom finishes available upon request.



### For in the true nature of things,

IF WE RIGHTLY CONSIDER,

#### EVERY GREEN TREE IS FAR MORE GLORIOUS

THAN IF IT WERE MADE OF

GOLD AND SILVER

MARTIN LUTHER





## ETCHED

The *Etched*<sup>®</sup> Collection is an innovative offering of prestige wood surfacing treatments for vertical and ceiling applications. This engineered hard wood tile series combines organic wood surfaces animated by graphic etched designs. Each Etched<sup>®</sup> tile is cut, sanded, stained and hand finished with a beautiful no VOC hard oil wax.

Currently 6 designs make up the Etched<sup>®</sup> series but custom commissions are welcomed. Inspired by the traditional warmth of wood but with an inventive and contemporary interpretation of ornamental patterns, every surface becomes a blank canvas to explore dimension, structure, shape and light.





.....



coat of arms ..... p.58



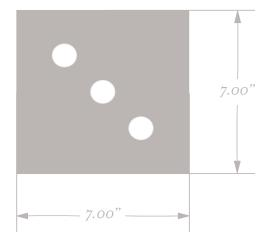


h .....


þ.60



### shooter



Going to Vegas baby! This iconic design conjures up the sophisticated vibe of the Rat Pack. *Shooter* is equally at home in a Las Vegas penthouse or a Palm Springs bungalow.



#### LAYOUT OPTION

•••
• •
• •
• •
•

#### 1. AVAILABLE SPECIES



\_ .....



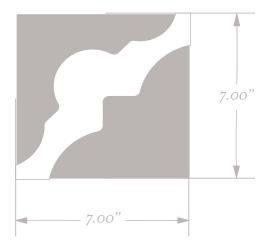
#### 3. AVAILABLE FINISH: HARD OIL WAX

FIELD SIZES: All Etched tiles are 5/8" thick. Tile: 7.0" x 7.0". LEAD TIME: Approximately 6–8 weeks. Call for lead times based on order details. USAGE/INSTALLATION: Wall or ceiling application. Glue-down installation. ADDITIONAL INFO: Nine-ply Baltic Birch substrate. Finished in Rubio Monocoat's no VOC hard oil based stain. Available unfinished. Custom patterns and stains available upon request.

етснер *р.* 56



## coat of arms



Traditional and unique this heraldic design is sure to cover, protect, and identify the walls it covers. The design is a symbol unique to Etched *Coat of Arms*.



#### LAYOUT OPTION





Quarter Sawn White Oak

Plain White Oak

Walnut

#### 2. AVAILABLE STAINS



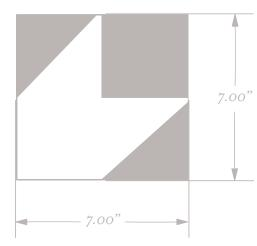
#### 3. AVAILABLE FINISH: HARD OIL WAX

FIELD SIZES: All Etched tiles are 5/8" thick. Tile: 7.0" x 7.0". LEAD TIME: Approximately 6–8 weeks. Call for lead times based on order details. USAGE/INSTALLATION: Wall or ceiling application. Glue-down installation. ADDITIONAL INFO: Nine-ply Baltic Birch substrate. Finished in Rubio Monocoat's no VOC hard oil based stain. Available unfinished. Custom patterns and stains available upon request.

. 58 ETCHED




### stitch




Inspired by classic houndstooth textile patterns. Sewing together smaller pieces of wood into a larger patchwork "block" creates unique patterns for *Stitch*.

#### LAYOUT OPTION









#### 2. AVAILABLE STAINS




#### 3. AVAILABLE FINISH: HARD OIL WAX

FIELD SIZES: All Etched tiles are 5/8" thick. Tile: 7.0" x 7.0". LEAD TIME: Approximately 6–8 weeks. Call for lead times based on order details. USAGE/INSTALLATION: Wall or ceiling application. Glue-down installation. ADDITIONAL INFO: Nine-ply Baltic Birch substrate. Finished in Rubio Monocoat's no VOC hard oil based stain. Available unfinished. Custom patterns and stains available upon request.

. 60

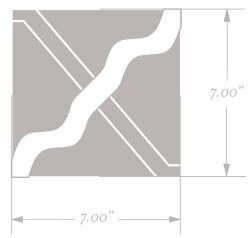
ETCHED

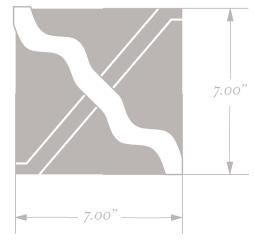


### Each of us is carving a stone, erecting a column, or cutting a piece of stained glass in construction of something much bigger than ourselves.



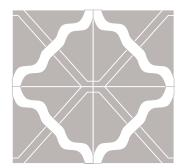
fret






Derived from tiles and embroidered textiles, *Fret* reminisces ethnic geometries with interlaced fretwork and lattices.

#### LAYOUT OPTION





#### 1. AVAILABLE SPECIES



Quarter Sawn White Oak

Plain White Oak

Walnut

#### 2. AVAILABLE STAINS



#### 3. AVAILABLE FINISH: HARD OIL WAX

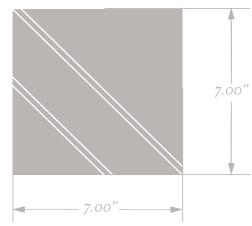
FIELD SIZES: All Etched tiles are 5/8" thick. Tile: 7.0" x 7.0".

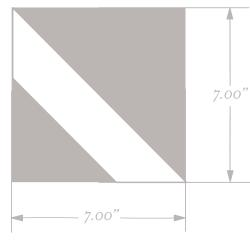
LEAD TIME: Approximately 6–8 weeks. Call for lead times based on order details. USAGE/INSTALLATION: Wall or ceiling application. Glue-down installation. ADDITIONAL INFO: Nine-ply Baltic Birch substrate. Finished in Rubio Monocoat's no VOC hard oil based stain. Available unfinished. Custom patterns and stains available upon request.

етснер *р.* 64




### chevron





Classic, strong and bold. *Chevron* can be installed with multiple pattern options. Let your imagination run wild.

#### LAYOUT OPTION







# 2. AVAILABLE STAINS

Polished Amber

Smokey Quartz

Black Onyx Grey Moonstone

Pickled Pearl


#### 3. AVAILABLE FINISH: HARD OIL WAX

FIELD SIZES: All Etched tiles are 5/8" thick. Tile: 7.0" x 7.0". LEAD TIME: Approximately 6–8 weeks. Call for lead times based on order details. USAGE/INSTALLATION: Wall or ceiling application. Glue-down installation.

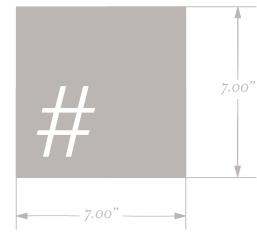
Golden Topaz

ADDITIONAL INFO: Nine-ply Baltic Birch substrate. Finished in Rubio Monocoat's no VOC hard oil based stain. Available unfinished. Custom patterns and stains available upon request.

етснер *р.* 66




### chat



The digital age transforms the timeless quality of wood. Relevant, whimsical and hip describes *Chat*. As with digital information, the wood is encoded with the history of the tree. Shapes, text symbols, emojis, music notes, company logos or any script can be custom created for a one of a kind art installation. Let your imagination run wild with the possibilities.

Custom design fees apply.







\* Colored stains are only available in Quarter Sawn or Plain White Oak species

#### 3. AVAILABLE FINISH: HARD OIL WAX

FIELD SIZES: All Etched tiles are 5/8" thick. Tile: 7.0" x 7.0". LEAD TIME: Approximately 6–8 weeks. Call for lead times based on order details. USAGE/INSTALLATION: Wall or ceiling application. Glue-down installation. ADDITIONAL INFO: Nine-ply Baltic Birch substrate. Finished in Rubio Monocoat's no VOC hard oil based stain. Available unfinished. Custom patterns and stains available upon request.

89

ETCHED





800 FESSLERS LANE NASHVILLE, TN 37210 (615) 254-1937

WWW.JAMIEBECKWITHCOLLECTION.COM WWW.JAMIEBECKWITHEVOLUTION.COM #jamiebeckwithcollection @beckwithint\_jbc





All product designs and photographs are the intellectual property of Beckwith Interiors. No portion may be copied or reproduced without prior express written permission of Beckwith Interiors. Printed in the U.S. on 30% post-consumer recycled paper in a Forestry Stewardship Council (FSC) certified printing facility. ©2010 Beckwith Interiors. All rights reserved.

